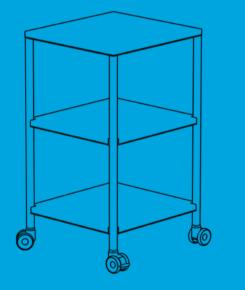


DRESSING CARTS 500 SERIES / 700 SERIES / 1000 SERIES

PART OF THE 2021 PRODUCT CATALOGUE

FREEWAYMEDICAL.CO.UK

DRESSING CARTS 500 SERIES / 700 SERIES / 1000 SERIES





180 DRESSING CARTS

FREEVVAY ••• Medical •••


Simple Dressing Carts. Built to last.

Choose from a nylon coated mild steel frame or go for a full stainless steel option, each available with 2 or 3 worksurfaces and in 3 widths.

To complement our original 'capped' range of dressing carts, we now also offer a raised-lip worksurface model with the same frame, same shelf and the same width options.

Built to stand the test of time and fitted with our triplebearing 75mm castors, these Dressing Carts are a great choice for any hospital's forward-thinking equipment budget.

Explore our Dressing Cart range >



\rightarrow What is included on the base models?

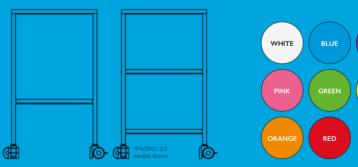
Choosing the Dressing Cart that fits your requirements is simple with multiple options included on the base model. First choose your cart width and the number of shelves you need.

Second, decide if you're opting for a mild steel frame or the full stainless steel option. If you choose the mild steel option, pick your frame colour.

The final decision is if you want 'capped' or 'raised lip' edges for your Dressing Cart!

I. CHOOSE FRAME & **NO. OF SHELVES**

2. CHOOSE YOUR FRAME COLOUR (if a mild steel frame)

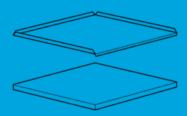


4. WANT TO CUSTOMISE FURTHER? Just speak to our sales team!



3. CHOOSE CAPPED OR RAISED-LIP (worksurface/shelves)






WHY BUY FREEWAY? BECAUSE ALL

THESE FEATURES ARE STANDARD!







Frame Colour Choice

Every mild steel Dressing Cart in the range can have its frame painted in one of 8 available options, to help brighten wards and code by colour.

Capped or Lipped Surfaces

Either model you choose - edgeless, capped worksurface or raised lip worksurface – is guaranteed to be of high-grade stainless steel to last longer.

Stainless Steel Frame

Choose the full stainless steel frame and worksurface option for the maximum product life cycle that is easy to clean and extremely durable by default.

Super-Tough Nylon Paint

If you opt for the mild steel frame, we'll protect it and make it last with an extremely durable and easy-clean nylon powder coat paint finish.

Ultra Heavy-Duty Castors Fully Assembled

Featuring a triple ball-race bearing set, our castors and rubberised tyres are built to last and ensure effortless manoeuvring of a fully stocked cart.







The Dressing Cart range comes to you fully assembled and ready to roll into use. Simply unpack from the box and your cart can be put into action.





DRESSING CART CAPPED

- Capped worksurfaces
- Mild or stainless steel frame
- 2 or 3 shelf option
- 3 cart widths available
- Ultra durable castors/2 brakes





FREEWAY

Seamless in design, with smooth 'capped' worksurfaces for easy cleaning and a sleek finish.

DRESSING CARTS - 500 SERIES / MILD STEEL FRAME / 2 CAPPED WORKSURFACES

DRESSING CARTS - 500 SERIES / STAINLESS FRAME / 2 CAPPED WORKSURFACES

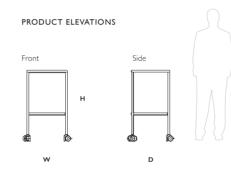


PRODUCT CODE FW2901-2 Dressing Cart with mild steel frame (2 shelf / 500mm width)

The capped Dressing Cart range has edgeless, capped worksurfaces designed for easy cleaning and efficient storage around the hospital.

DIMENSIONS

Height = 890mm Width = 520mm Depth = 480mm



NYLON COATED MILD STEEL FRAME



The mild steel Dressing Carts feature an easy-to-clean powder coated frame which is much harder wearing than conventional paint systems.



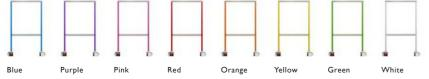
EDGELESS CAPPED WORKSURFACES (applies to both mild steel and stainless steel frame models)



All products shown feature our edge-less capped stainless steel worksurfaces and shelves.



FRAME COLOURS (included in price)



PRODUCT CODE FW2801-2 Dressing Cart with stainless steel frame (2 shelf / 500mm width)

With 2 shelves, this compact Dressing Cart is a versatile solution that is easily wheeled around any ward with ultradurable castors and brakes.

DIMENSIONS

Height = 890mm Width = 520mm Depth = 480mm

PRODUCT ELEVATIONS



Side

D



FREEWAY



STAINLESS STEEL FRAME



DRESSING CARTS - 500 SERIES / MILD STEEL FRAME / 3 CAPPED WORKSURFACES

DRESSING CARTS - 500 SERIES / STAINLESS FRAME / 3 CAPPED WORKSURFACES



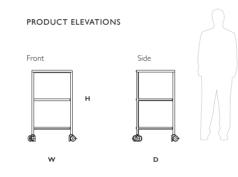
Orange

PRODUCT CODE FW2901-3 Dressing Cart with mild steel frame (3 shelf / 500mm width)

Available in 8 different colours for you to choose from, all of the mild steel Dressing Cart range have an easy-to-clean, durable paint.

DIMENSIONS

Height = 890mm Width = 520mm Depth = 480mm



NYLON COATED MILD STEEL FRAME



White

Green

The mild steel Dressing Carts feature an easy-to-clean powder coated frame which is much harder wearing than conventional paint systems.



EDGELESS CAPPED WORKSURFACES (applies to both mild steel and stainless steel frame models)



All products shown feature our edge-less capped stainless steel worksurfaces and shelves.



190 DRESSING CARTS - CAPPED 500 SERIES SINGLE WIDTH RANGE

Pink

FRAME COLOURS (included in price)

CALL US NOW FOR MORE INFO ON 01635 866717 OR EMAIL SALES@FREEWAYMEDICAL.CO.UK

PRODUCT CODE FW2801-3 Dressing Cart with stainless steel frame (3 shelf / 500mm width)

FREEWAY

The stainless steel frame with 3 shelves is a must-have for navigating around wards and offering extra space to place or transport notes or equipment.

DIMENSIONS

Height = 890mm Width = 520mm Depth = 480mm

PRODUCT ELEVATIONS





w



Side





STAINLESS STEEL FRAME



DRESSING CARTS - 700 SERIES / MILD STEEL FRAME / 2 CAPPED WORKSURFACES

DRESSING CARTS - 700 SERIES / STAINLESS FRAME / 2 CAPPED WORKSURFACES



Orange

White

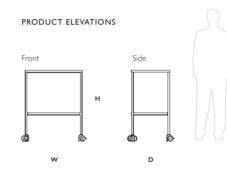
Green

PRODUCT CODE FW2903-2 Dressing Cart with mild steel frame (2 shelf / 700mm width)

Featuring 2 shelves for storage and a mild steel frame to colour code with your ward, these Dressing Carts are built to complement your existing units.

DIMENSIONS

Height = 890mm Width = 705mm Depth = 480mm



NYLON COATED MILD STEEL FRAME



The mild steel Dressing Carts feature an easy-to-clean powder coated frame which is much harder wearing than conventional paint systems.



EDGELESS CAPPED WORKSURFACES (applies to both mild steel and stainless steel frame models)



All products shown feature our edge-less capped stainless steel worksurfaces and shelves.



192 DRESSING CARTS - CAPPED 700 SERIES MID-WIDTH RANGE

Pink

FRAME COLOURS (included in price)

CALL US NOW FOR MORE INFO ON 01635 866717 OR EMAIL SALES@FREEWAYMEDICAL.CO.UK

FREEWAY

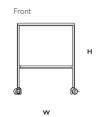
PRODUCT CODE FW2803-2 Dressing Cart with stainless steel frame (2 shelf / 700mm width)

The stainless steel Dressing Cart with 2 shelves is an excellent choice for those seeking durability and an easy-toclean model to move around wards.

DIMENSIONS

Height = 890mm Width = 705mm Depth = 480mm

PRODUCT ELEVATIONS







D



STAINLESS STEEL FRAME



DRESSING CARTS - 700 SERIES / MILD STEEL FRAME / 3 CAPPED WORKSURFACES

DRESSING CARTS - 700 SERIES / STAINLESS FRAME / 3 CAPPED WORKSURFACES



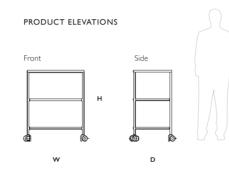
Orange

PRODUCT CODE FW2903-3 Dressing Cart with mild steel frame (3 shelf / 700mm width)

Hospitals everywhere can benefit from this Dressing Cart with 3 shelves, 700mm wide, for use in multiple scenarios.

DIMENSIONS

Height = 890mm Width = 705mm Depth = 480mm



NYLON COATED MILD STEEL FRAME



White

Green

The mild steel Dressing Carts feature an easy-to-clean powder coated frame which is much harder wearing than conventional paint systems.



EDGELESS CAPPED WORKSURFACES (applies to both mild steel and stainless steel frame models)



All products shown feature our edge-less capped stainless steel worksurfaces and shelves.



194 DRESSING CARTS - CAPPED 700 SERIES MID-WIDTH RANGE

Pink

FRAME COLOURS (included in price)

FREEWAY

PRODUCT CODE FW2803-3 Dressing Cart with stainless steel frame (3 shelf / 700mm width)

The entire range of Dressing Carts are fitted with triple bearing 75mm castors to ensure swift, responsive movement and reliability.

DIMENSIONS

Height = 890mm Width = 705mm Depth = 480mm

PRODUCT ELEVATIONS









D







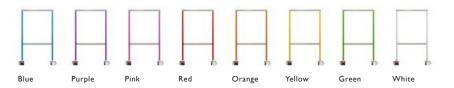
w

DRESSING CARTS - 1000 SERIES / MILD STEEL FRAME / 2 CAPPED WORKSURFACES

DRESSING CARTS - 1000 SERIES / STAINLESS FRAME / 2 CAPPED WORKSURFACES



FRAME COLOURS (included in price)



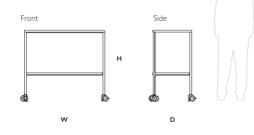
PRODUCT CODE FW2902-2 Dressing Cart with mild steel frame (2 shelf / 1000mm width)

With 2 shelves, the 1000mm Dressing Cart offers large surface areas for use around hospital wards for all purposes.

DIMENSIONS

Height = 890mm Width = 1005mm Depth = 480mm

PRODUCT ELEVATIONS



NYLON COATED MILD STEEL FRAME



The mild steel Dressing Carts feature an easy-to-clean powder coated frame which is much harder wearing than conventional paint systems.



EDGELESS CAPPED WORKSURFACES (applies to both mild steel and stainless steel frame models)



All products shown feature our edge-less capped stainless steel worksurfaces and shelves.





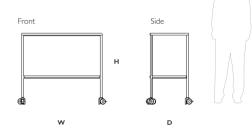
PRODUCT CODE FW2802-2 Dressing Cart with stainless steel frame (2 shelf / 1000mm width)

The edgeless capped worksurfaces are a clean addition to any ward and are made from the very best grade of stainless steel.

DIMENSIONS

Height = 890mm Width = 1005mm Depth = 480mm

PRODUCT ELEVATIONS





STAINLESS STEEL FRAME

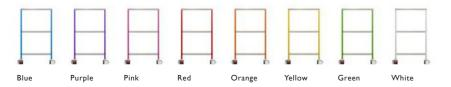


DRESSING CARTS - 1000 SERIES / MILD STEEL FRAME / 3 CAPPED WORKSURFACES

DRESSING CARTS - 1000 SERIES / STAINLESS FRAME / 3 CAPPED WORKSURFACES



FRAME COLOURS (included in price)

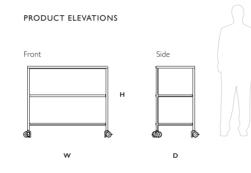


PRODUCT CODE FW2902-3 Dressing Cart with mild steel frame (3 shelf / 1000mm width)

Utilise your space efficiently with our largest Dressing Cart in the range with 3 shelves to use at 1000mm wide.

DIMENSIONS

Height = 890mm Width = 1005mm Depth = 480mm



NYLON COATED MILD STEEL FRAME



The mild steel Dressing Carts feature an easy-to-clean powder coated frame which is much harder wearing than conventional paint systems.



EDGELESS CAPPED WORKSURFACES (applies to both mild steel and stainless steel frame models)



All products shown feature our edge-less capped stainless steel worksurfaces and shelves.





PRODUCT CODE FW2802-3 Dressing Cart with stainless steel frame (3 shelf / 1000mm width)

At 1000mm wide and boasting 3 shelves, the stainless steel frame on our largest cart fits seamlessly into any ward for immediate use.

DIMENSIONS

Height = **890mm** Width = **1005mm** Depth = **480mm**

PRODUCT ELEVATIONS



Side







STAINLESS STEEL FRAME



10/

The stainless steel Dressing Cart range not only looks sleek but is the ultimate in long-lasting durability for extended product life.

FREEWAYMEDICAL.CO.UK 199





DRESSING CART RAISED LIP

- Raised lip anti-spill worksurfaces
- Mild or stainless steel frame
- 2 or 3 shelf option
- 3 cart widths available
- Ultra durable castors/2 brakes





Clean, sleek and functional design with 'raised lip' worksurfaces to keep everything in place.

DRESSING CARTS - 500 SERIES / MILD STEEL FRAME / 2 RAISED LIP SURFACES

DRESSING CARTS - 500 SERIES / STAINLESS FRAME / 2 RAISED LIP SURFACES

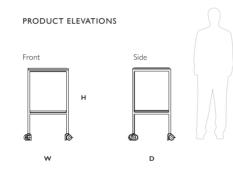


PRODUCT CODE FW2901-2RL Dressing Cart with mild steel frame (2 shelf / 500mm width)

The raised lip worksurface on this Dressing Cart with 2 shelves is cleverly designed to ensure everything you place on it does not spill or roll off.

DIMENSIONS

Height = 910mm Width = 540mm Depth = 490mm



NYLON COATED MILD STEEL FRAME



The mild steel Dressing Carts feature an easy-to-clean powder coated frame which is much harder wearing than conventional paint systems.

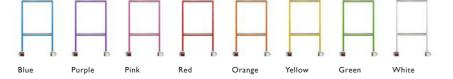


ANTI-SPILL RAISED LIP WORKSURFACES (applies to both mild steel and stainless steel frame models)



All products shown feature our raised lip stainless steel worksurfaces and shelves.





FRAME COLOURS (included in price)

PRODUCT CODE

FW2801-2RL Dressing Cart with stainless steel frame (2 shelf / 500mm width)


The stainless steel option of the Dressing Cart with 2 shelves is perfect for those seeking a sleek finish, the ultimate ease whilst cleaning and a product to last in their ward.

DIMENSIONS

Height = 910mm Width = 540mm Depth = 490mm

PRODUCT ELEVATIONS





D



FREEWAY



STAINLESS STEEL FRAME



DRESSING CARTS - 500 SERIES / MILD STEEL FRAME / 3 RAISED LIP SURFACES

DRESSING CARTS - 500 SERIES / STAINLESS FRAME / 3 RAISED LIP SURFACES

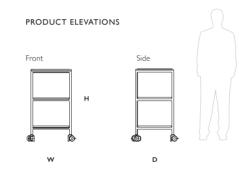


PRODUCT CODE FW2901-3RL Dressing Cart with mild steel frame (3 shelf / 500mm width)

With 3 raised lip surfaces on this Dressing Cart, it is a versatile and easily manoeuvrable solution for transporting equipment or for doing the rounds.

DIMENSIONS

Height = 910mm Width = 540mm Depth = 490mm



NYLON COATED MILD STEEL FRAME



White

The mild steel Dressing Carts feature an easy-to-clean powder coated frame which is much harder wearing than conventional paint systems.



ANTI-SPILL RAISED LIP WORKSURFACES (applies to both mild steel and stainless steel frame models)





204 DRESSING CARTS - RAISED LIP 500 SERIES SINGLE WIDTH RANGE

Ree

Orange

Yellov

Green

Pink

FRAME COLOURS (included in price)

CALL US NOW FOR MORE INFO ON 01635 866717 OR EMAIL SALES@FREEWAYMEDICAL.CO.UK

PRODUCT CODE FW2801-3RL Dressing Cart with stainless steel frame (3 shelf / 500mm width)

Create a clean, modern look on your ward with a stainless steel frame to match the raised lip stainless steel worksurfaces and shelves that are on all our Dressing Carts.

DIMENSIONS

Height = 910mm Width = 540mm Depth = 490mm

PRODUCT ELEVATIONS







FREEWAY



STAINLESS STEEL FRAME



DRESSING CARTS - 700 SERIES / MILD STEEL FRAME / 2 RAISED LIP SURFACES

DRESSING CARTS - 700 SERIES / STAINLESS FRAME / 2 RAISED LIP SURFACES



Orange

Yellov

Green

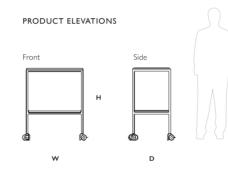
White

PRODUCT CODE FW2903-2RL Dressing Cart with mild steel frame (2 shelf / 700mm width)

The 700mm wide Dressing Cart with 2 raised lip surfaces offers more space than our smallest model but is compact enough to fit into narrow or limited spaces.

DIMENSIONS

Height = 910mm Width = 720mm Depth = 490mm



NYLON COATED MILD STEEL FRAME



The mild steel Dressing Carts feature an easy-to-clean powder coated frame which is much harder wearing than conventional paint systems.



ANTI-SPILL RAISED LIP WORKSURFACES (applies to both mild steel and stainless steel frame models)



All products shown feature our raised lip stainless steel worksurfaces and shelves.



206 DRESSING CARTS - RAISED LIP 700 SERIES MID-WIDTH RANGE

Pink

FRAME COLOURS (included in price)

CALL US NOW FOR MORE INFO ON 01635 866717 OR EMAIL SALES@FREEWAYMEDICAL.CO.UK

FREEWAY

PRODUCT CODE FW2803-2RL Dressing Cart with stainless steel frame (2 shelf / 700mm width)

Anti-spill raised lip worksurfaces are on the entirety of this range, whether you choose the nylon coated mild steel frame or the stainless steel frame option.

DIMENSIONS

Height = 910mm Width = 720mm Depth = 490mm

PRODUCT ELEVATIONS Front Side н w D



STAINLESS STEEL FRAME



DRESSING CARTS - 700 SERIES / MILD STEEL FRAME / 3 RAISED LIP SURFACES

DRESSING CARTS - 700 SERIES / STAINLESS FRAME / 3 RAISED LIP SURFACES

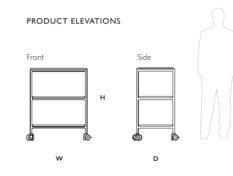


PRODUCT CODE FW2903-3RL Dressing Cart with mild steel frame (3 shelf / 700mm width)

Featuring 3 shelves for maximum storage, the nylon coated mild steel Dressing Cart can be customised in 8 available colours to complement the rest of your ward.

DIMENSIONS

Height = 910mm Width = 720mm Depth = 490mm



NYLON COATED MILD STEEL FRAME



White

Green

The mild steel Dressing Carts feature an easy-to-clean powder coated frame which is much harder wearing than conventional paint systems.



ANTI-SPILL RAISED LIP WORKSURFACES (applies to both mild steel and stainless steel frame models)



All products shown feature our raised lip stainless steel worksurfaces and shelves.



Pink Ree Orange

FRAME COLOURS (included in price)

FREEWAY

PRODUCT CODE FW2803-3RL Dressing Cart with stainless steel frame (3 shelf / 700mm width)

Swift, effortless and responsive movement from these Dressing Carts round wards are guaranteed with our heavyduty castors that are premium built and designed to last.


DIMENSIONS

Height = 910mm Width = 720mm Depth = 490mm

PRODUCT ELEVATIONS



w



D





STAINLESS STEEL FRAME

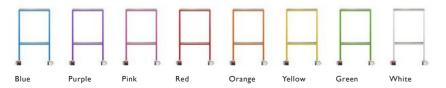


DRESSING CARTS - 1000 SERIES / MILD STEEL FRAME / 2 RAISED LIP SURFACES

DRESSING CARTS - 1000 SERIES / STAINLESS FRAME / 2 RAISED LIP SURFACES



FRAME COLOURS (included in price)



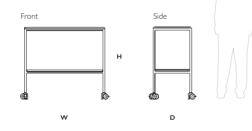
PRODUCT CODE FW2902-2RL Dressing Cart with mild steel frame (2 shelf / 1000mm width)

All shelves, on this Dressing Cart and the rest of the range, are made from a premium grade of stainless steel, including the raised lip that prevents your items slipping off.

DIMENSIONS

Height = 910mm Width = 1025mm Depth = 490mm





NYLON COATED MILD STEEL FRAME



The mild steel Dressing Carts feature an easy-to-clean powder coated frame which is much harder wearing than conventional paint systems.



ANTI-SPILL RAISED LIP WORKSURFACES (applies to both mild steel and stainless steel frame models)



All products shown feature our raised lip stainless steel worksurfaces and shelves.





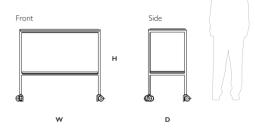
PRODUCT CODE FW2802-2RL Dressing Cart with stainless steel frame (2 shelf / 1000mm width)

The stainless steel frame model on this Dressing Cart has been designed with wards and its users in mind, blending durability with practicality and aesthetics.

DIMENSIONS

Height = 910mm Width = 1025mm Depth = 490mm

PRODUCT ELEVATIONS





STAINLESS STEEL FRAME

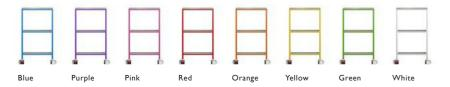


DRESSING CARTS - 1000 SERIES / MILD STEEL FRAME / 3 RAISED LIP SURFACES

DRESSING CARTS - 1000 SERIES / STAINLESS FRAME / 3 RAISED LIP SURFACES



FRAME COLOURS (included in price)

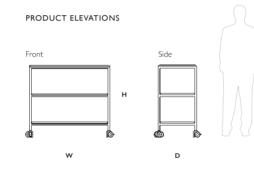


PRODUCT CODE FW2902-3RL Dressing Cart with mild steel frame (3 shelf / 1000mm width)

3 shelves on the largest Dressing Cart in the range offers the user a useful and easily moveable worksurface with a raised lip surface for use in the hospital ward.

DIMENSIONS

Height = 910mm Width = 1025mm Depth = 490mm



NYLON COATED MILD STEEL FRAME



The mild steel Dressing Carts feature an easy-to-clean powder coated frame which is much harder wearing than conventional paint systems.



ANTI-SPILL RAISED LIP WORKSURFACES (applies to both mild steel and stainless steel frame models)



All products shown feature our raised lip stainless steel worksurfaces and shelves.





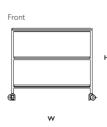
PRODUCT CODE FW2802-3RL Dressing Cart with stainless steel frame (3 shelf / 1000mm width)

Seamlessly incorporated in any hospital ward, the 3 raised lip shelves on the 1000m Dressing Cart are integral for those needing extra mobile space.

DIMENSIONS

Height = 910mm Width = 1025mm Depth = 490mm

PRODUCT ELEVATIONS



Side







STAINLESS STEEL FRAME







Freeway Medical

Unit 15-16, Colthrop Business Park, Colthrop Lane, Thatcham, Berkshire, RG19 4NB.

Tel: 01635 866 717 Fax: 01635 866 347 Web: freewaymedical.co.uk Email: sales@freewaymedical.co.uk

FREEWAYMEDICAL.CO.UK